

TOILET JESS-II

SPECIFICATIONS



Rimless



Nano-Glaze Protection



Soft Close



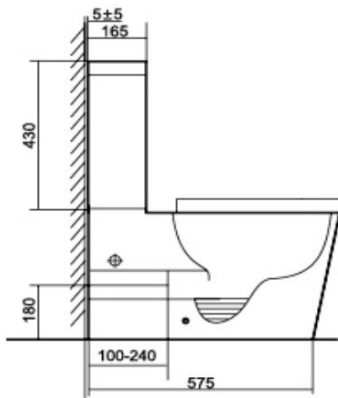
Button



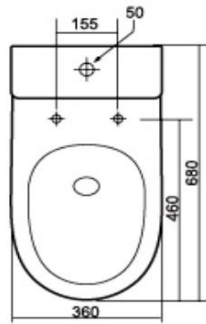
WELS Reg No.: LM05041

WELS: 4 Star 3.5L Average Flush

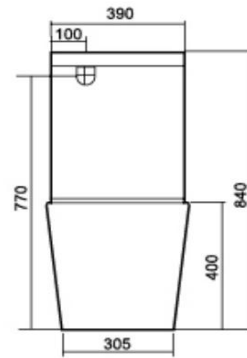
Hinge cover



Side view



Top view



Front view

JESS-II Rimless wall faced toilet suite

Square flush button inCH/BK/GM/BB/BN/CC

Bottom right hand or back inlet connection

Dual Flush: 4.5L full flush and 3L half flush

Installation Type:100-240 mm (S-Trap), 180mm (P-Trap)

Soft Closing Detachable Seat

WARRANTY INFORMATION:

15 Years Replacement Warranty on Ceramic

3 Year Replacement on Toilet Valves

1 Year Replacement for Toilet Seats and Hinges

All products have a full 1 year in house labour warranty from date of purchase (Excluding Seat and Hinges)

ZENMO

42 Castro Way, Derrimut VIC 3026

(03) 8390 6300

ect_sales@outlook.com

www.zenmo.com.au